



TITEFLEX

603 Hendee Street Springfield, MA 01104-3003 Tel: 413-739-5631

Tel: 1-800-765-2525 Fax: 413-788-7593

WWW.TITEFLEX.COM

Titeflex's proven reputation and successful track record of innovation and quality can be traced to its aerospace roots, which reach back to the earliest days of the space age. Even then, Titeflex was a conscientious developer of products designed to protect our environment. Creating new products and adapting existing materials and quality programs from this market have contributed significantly to our record of success.

Among the markets which we serve are Chemical, Petro-chemical, Pulp and Paper, Heavy Equipment, Refrigeration, Petroleum Equipment, and the rapidly expanding Compressed Natural Gas (CNG) industry.

Applications centering on the most demanding fluid transfer requirements, whether the media be corrosive, caustic or food grade, under extreme pressure, temperature and flexing conditions, are routinely handled and serviced by Titeflex PTFE. Titeflex's history and experience in stringent and demanding hose requirements underscores the background and technical training of our applications engineers. Using our decades of experience and core technology we are able to assimilate some of the most difficult and demanding applications required by modern industry - and accomplish these challenges with a keen sense of protecting and preserving our environment.

Our constant dedication to quality and innovation is reflected in the exceptional level of customer satisfaction which we have attained. All employees are dedicated to achieving total customer satisfaction and our professional customer service teams provide an ideal blending of commercial and technical knowledge and experience. Titeflex is the only company who provides PTFE hose to industrial customers manufactured to the exacting AS-9100 aerospace standard.

In today's world we recognize the critical need to eliminate waste and practice the ultimate safety measures in the use of all materials. Wherever feasible we recycle all materials, from paper and cardboard to chemicals and solvents. Our objective is to minimize waste and eliminate the discharge of pollutants to our air and water. We strive continuously for increasingly efficient production methods and the conservation of materials. We are constantly pursuing additional ways through which we can contribute measurably to the development of sustainable products.

Titeflex's extensive network of stocking and fabrication distributors provides a strong value-added benefit to end users of Titeflex products. Fast turnaround, high value, dependable service and superior quality are key elements of Titeflex's history of success.

Page
SMOOTH BORE PTFE MEDIUM PRESSURE HOSE & FITTINGS
R115/R105 HOSE AND R122/R144 CONDUCTIVE HOSE
R115/R122 AND R105/R144 HOSE FITTINGS
R115/R122 HOSE FITTINGS
SMOOTH BORE PTFE HIGH PRESSURE HOSES & FITTINGS
UNI-BRAID® R160 HOSE AND R165 HOSE
UNI-BRAID® HOSE FITTINGS
SMOOTH BORE PTFE HIGH PERFORMANCE HOSE & FITTINGS
R147 HOSE
R147 HOSE FITTINGS
R154 HOSE
R154 HOSE FITTINGS
CONVOLUTED PTFE HOSE & FITTINGS
R272/R276 HOSE
R285/R287 FULL VACUUM RATED HOSE
R272/R276 AND R285/R287 HOSE FITTINGS
R272/R276 AND R285/R287 HOSE FITTINGS
SPECIALTY HOSE
CHLORINE/BROMINE HOSE
S818XX PTFE CHLORINE/BROMINE HOSE & HOSE OPTIONS
CHEMICAL RESISTANCE DATA
TEMPERATURE/OPERATING PRESSURE 24
CRIMP AND SWAGE DIMENSIONS
PERFORMANCE CHARACTERISTICS
HOW TO SPECIFY ACCESSORIES
WARRANTY AND DISCLAIMER

REV. 04-2021

R115/R105 HOSE AND R122/R144 CONDUCTIVE HOSE


MEDIUM PRESSURE

SMOOTHBORE PTFE HOSE

MEDIUM PRESSURE



R115/R105 H0SE



R122/R144 CONDUCTIVE HOSE

APPLICATIONS:

- · Compressed gas
- Fuel and lubricant handling
- · Steam transfer
- Hydraulic systems

TEMPERATURE RANGE:

- -65°F to 400°F (-54°C to 204°C) for continuous service
- -100°F to 500°F (-73°C to 260°C) for intermittent service Consult factory for temperature adjusted pressure rating

HOSE CONSTRUCTION:

- Innercore vertically extruded to maintain highest quality of concentricity
- Manufactured from fine powder PTFE
- 304 stainless steel wire braid reinforcement
- The R122/R144 Conductive Hose has precisely controlled amount of carbon black added to the PTFE innercore provides a continuous conductive path to the metal end fitting, to dissipate static electricity in fuel, steam, or high flow-rate applications

Applications centering on the transfer of fluids or gases under demanding conditions in harsh environments are opportunities for the user to realize the value of Titeflex.

STANDARDS:

- Meets or exceeds requirements of SAE 100R14
- PTFE meets FDA 21 CFR 177.1550

VACUUM SERVICE:

- Sizes -4 through -10 are rated for full vacuum
- Larger sizes -12 and above can be reinforced with an internal support spring for full vacuum service

APPLICATION ADVANTAGES:

- No Phthalate. Titeflex only uses 100% PTFE, and conductive PTFE in the liner that remains flexible and does not leach.
- Design optimized for your specific application
- Manufactured in long lengths to reduce hose costs associated with coupling hose sections
- Economical and cost effective
- Innovative PTFE technology by Titeflex satisfies the demanding aerospace, automotive, and industrial applications. The driving force is Titeflex commitment to safety, quality, value, and reliability. Modern quality production and customer satisfaction make Titeflex the leading PTFE hose producer.



REV. 04-2021



TITEFLEX.COM

These products can be used to convey hazardous fluids, steam, and other dangerous materials which can cause personal injury or property damage if released through misuse, misapplication, or damaged. The user is responsible to analyze each application prior to specifying any product from this catalog. Due to the wide variety of operating conditions and applications, the user, through personal analysis and testing, is solely responsible for final product selection and meeting all performance, safety, and warning

R115.030 WALL HOSE/R122 CONDUCTIVE HOSE

R115/R105 HOSE AND R122/R144 CONDUCTIVE HOSE

HOSE PART NUMBER	NOMINAL SIZE	AVERAGE ID	AVERAGE ID	AVERAGE OD	OPERATING PRESSURE ROOM TEMP	BURST PRESSURE ROOM TEMP	MAXIMUM CONTINUOUS LENGTH	MINIMUM BEND	HOSE WEIGHT
	in	in	mm	in	psi	psi	ft	in	lb/ft
R115/R122-3	3/16	.139	3.5	.234	3,000	12,000	200	2.00	.048
R115/R122-4	1/4	.188	4.8	.312	3,000	12,000	200	2.00	.058
R115/R122-5	5/16	.250	6.4	.375	3,000	12,000	250	3.00	.078
R115/R122-6	3/8	.313	8.0	.445	2,500	10,000	150	4.00	.098
R115/R122-6T*	3/8	.384	9.8	.503	2,250	9,000	150	4.50	.105
R115/R122-8	1/2	.410	10.4	.549	2,000	8,000	100	5.20	.126
R115/R122-10	5/8	.504	12.8	.648	1,500	6,000	100	6.50	.154
R115/R122-12	3/4	.636	16.2	.778	1,200	4,800	75	7.70	.190
R115/R122-12T*	3/4	.750	19.1	.886	1,100	4,400	75	8.20	.211
R115/R122-16	1	.875	22.2	1.030	1,000	4,000	60	9.00	.280
R115/R122-16T*	1	1.000	25.4	1.135	900	3,600	60	10.00	.322
R115/R122-16Z+	1	.875	22.2	1.065	1,250	5,000	60	9.00	.459
R115/R122-20	1-1/4	1.125	28.6	1.315	800	3,200	40	16.00	.369

Consult factory for temperature-adjusted ratings. *True bore. +Double braid.

R105.040 WALL HOSE/R144 CONDUCTIVE HOSE

HOSE PART NUMBER	NOMINAL Size	AVERAGE ID	AVERAGE ID	AVERAGE OD	OPERATING PRESSURE ROOM TEMP	BURST PRESSURE ROOM TEMP	MAXIMUM CONTINUOUS LENGTH	MINIMUM BEND	HOSE WEIGHT
	in	in	mm	in	psi	psi	ft	in	lb/ft
R105/R144-4	1/4	.188	4.8	.323	3,000	12,000	200	2.00	.08
R105/R144-5	5/16	.250	6.4	.386	3,000	12,000	150	2.50	.09
R105/R144-6	3/8	.313	8.0	.451	2,500	10,000	150	4.00	.11
R105/R144-8	1/2	.410	10.4	.566	2,000	8,000	100	4.60	.14
R105/R144-10	5/8	.504	12.8	.665	1,500	6,000	100	5.50	.19
R105/R144-12	3/4	.636	16.1	.795	1,200	4,800	75	6.50	.23
R105/R144-16	1	.879	22.3	1.060	1,000	3,200	60	9.00	.30
R105/R144-16Z	1	.851	21.6	1.109	1,250	5,000	50	7.38	.576
R105/R144-20Z	1 1/4	1.101	28.0	1.359	1,000	4,000	50	11.00	.744
		<u> </u>	776						

ication prior to specifying any product from this catalog. Due to the wide variety of operating conditions and applications, the user, through personal analysis and testing, is solely resp d warning requirements. Careful selection, proper assembly and use of hose fittings and accessories is essential for the safe and warranted operation of the hose assembly

TITEFLEX.COM REV. 04-2021

inserts are type 316SS

MEDIUM PRESSURE

MATERIALS:

- Brass
- 300 series stainless steel

FEATURES:

- Swage or crimp attachment
- For use with:
- R115/R122 (.030 wall hose)
- R105/R144 (.040 wall hose)
- "Back-up" hex JIC (TK2)
- Attach with TK2 tooling

Distributors may use their traditional swage tooling with quick swage fittings or use the more versatile TK2 fittings that may be swaged or crimped on both .030 wall (R115/R122) and .040 wall (R105/R144). TK2 is available in one or two-piece versions.





MALE PIPE

PART NUMBER PIECE FITTING	PART NUMBER 2 PIECE FITTING	SIZE IN.	THREAD	NOMINAL ID
Y54104T-xxx	Y54304T-xxx	1/4	1/8 – 27	.156
Y54104-xxx	Y54304-xxx	1/4	1/4 – 18	.156
Y54105-xxx	Y54305-xxx	5/16	1/4 – 18	.207
Y54106T-xxx	Y54306T-xxx	3/8	1/4 – 18	.277
Y54106-xxx	Y54306-xxx	3/8	3/8 – 18	.277
Y54108T-xxx	Y54308T-xxx	1/2	3/8 – 18	.358
Y54108-xxx	Y54308-xxx	1/2	1/2 – 14	.358
Y54110-xxx	Y54310-xxx	5/8	1/2 – 14	.469
Y54112-xxx	Y54312-xxx	3/4	3/4 – 14	.594
Y54116-xxx	Y54316-xxx	1	1 – 11-1/2	.812

Note the appropriate suffix:

-93 = Brass -931 = Brass with QuikSwage Collar -95 = Stainless steel -951 = Stainless with QuikSwage Collar





JIC FEMALE SWIVEL WITH "BACK-UP" HEX

PART NUMBER PIECE FITTING	PART NUMBER 2 PIECE FITTING	SIZE IN.	THREAD	NOMINAL ID
Y54004-xxx	Y54204-xxx	1/4	7/16 – 20	.156
Y54005-xxx	Y54205-xxx	5/16	1/2 – 20	.207
Y54006-xxx	Y54206-xxx	3/8	9/16 – 18	.277
Y54008-xxx	Y54208-xxx	1/2	3/4 – 16	.358
Y54010-xxx	Y54210-xxx	5/8	7/8 – 14	.469
Y54012-xxx	Y54212-xxx	3/4	1-1/16 - 12	.594
Y54016-xxx	Y54216-xxx	1	1-5/16 – 12	.812

Note the appropriate suffix:

-93 = Brass with Carbon Steel Nut -931 = Brass with Carbon Steel Nut and QuikSwage Collar

-95 = Stainless steel -951 = Stainless with QuikSwage Collar



These products can be used to convey hazardous fluids, steam, and other dangerous materials which can cause personal injury or property damage if released through misuse, misapplication, or damaged. The user is responsible to analyze each application prior to specifying any product from this catalog. Due to the wide variety of operating conditions and applications, the user, through personal analysis and testing, is solely responsible for final product selection and meeting all performance, safety, and warning requirements. Careful selection, proper assembly and use of hose fittings and accessories is essential for the safe and warranted operation of the hose assembly.

COMPRESSION TUBE END


STAINLESS STEEL PART NUMBER	SIZE IN.	NOMINAL OD	NOMINAL ID IN.
Y53604-xx	1/4	1/4" O.D.Tube	.156
Y53606-xx	3/8	3/8" O.D.Tube	.277
Y53608-xx	1/2	1/2" O.D.Tube	.358
Y53612-xx	3/4	3/4" O.D.Tube	.594

- -95TK2 Collar
- -1 QuikSwage Collar



TITEFLEX.COM

1.187



HIGH PRESSURE

UNI-BRAID® R160/R165 HOSE

APPLICATIONS:

The ultimate transfer hose for a variety of high pressure applications.

- R.I.M. Reaction injection molding machines
- Industrial gasses
- Hydraulic service with phosphate ester fluids
- · Compressed natural gas
- Transfer of automotive sealants
- For gaseous or high effusion applications, please consult factory.

TEMPERATURE RANGE:

• -65°F to 400°F (-54°C to 204°C) Consult factory for temperature-adjusted pressure ratings

HOSE CONSTRUCTION:

- R160/R165 hose is made of conductive PTFE using Titeflex "ZS" (Zero Static) construction, to bleed off static build-up in high flow applications and eliminate the risk of "static" burning of the core.
- This specially designed braid eliminates conventional spiral wraps, reducing weight and bulk without sacrifice of pressure capability.
- In larger sizes (-12 thru -24) there is an additional braid layer between the PTFE innercore and the pressure carrying outer braid.
- R160 hose's innercore is thermally treated to enhance hose performance in extreme applications.

Titeflex R160/R165 series...The original UNI-BRAID® design that outperforms all the others. UNI-BRAID® high-pressure hose is the most economical high pressure PTFE hose product ever offered to the market. It combines long life expectancy, high durability, and proven performance for superior service and cost effectiveness over the long term.

APPLICATION ADVANTAGES:

- No Phthalate. Titeflex only uses 100% PTFE, and conductive PTFE in the liner that remains flexible and does not leach.
- Design optimized for your specific application
- Manufactured in long lengths to reduce hose costs associated with coupling hose sections
- Economical and cost effective
- Greater Flexibility: In industrial hose applications where high performance under harsh conditions is required, Titeflex UNI-BRAID® PTFE hose offers effective solutions and high value. The patented UNI-BRAID® construction features a single outer layer braid that reduces bulk while maximizing pressure capability and provides an exceptionally tight bend radius.

AVAILABILITY:

 UNI-BRAID® can be fitted and tested to your exact specification by Titeflex or by an authorized Titeflex distributor. Our distributors are selectively certified to assemble high pressure hose assemblies. Insist that your Titeflex product is assembled and supplied by a Titeflex authorized distributor.

REV. 04-2021

R160/R165 H0SE

HOSE PART NUMBER	NOMI SIZ		NOMINAL ID	NOMINAL OD	MAX OPERATING PRESSURE† ROOM TEMP	ROOM TEMP Burst	HIGH TEMP BURST	CONT	CIMUM INUOUS TH FEET	MINIMUM BEND RADIUS	HOSE WEIGHT
	in	mm	in	in	psi	psi	psi	R160	R165	in	lb/ft
R160/R165-4**	1/4	6	.222	.390	5,000	15,000	12,000	50	50	1.50	.100
R160/R165-6**	3/8	10	.308	.490	5,000	15,000	12,000	30	50	2.50	.163
R160/R165-8**	1/2	13	.401	.615	5,000	15,000	12,000	30	50	2.87	.232
R160/R165-10	5/8	16	.495	.730	5,000	15,000	12,000	30	50	3.25	.325
R160/R165-12	3/4	19	.617	.990	5,000	15,000	12,000	30	50	3.87	.660
R160/R165-16	1	25	.867	1.270	5,000	15,000	9,000	30	50	5.00	1.020
R160/R165-20	1-1/4	32	1.118	1.660	5,000	15,000	9,000	30	30	12.00	1.850
R160-24	1-1/2	38	1.375	1.900	4,000	12,000	9,000	30	-	14.00	1.910

[†] Operating pressures shown are for non-impulse service. Consult factory for temperature-adjusted ratings and impulse cycle applications.

^{**} Lengths of 75 feet for R165 Series are available upon request. Please contact a Titeflex Representative for more information.



These products can be used to convey hazardous fluids, steam, and other dangerous materials which can cause personal injury or property damage if released through misuse, misapplication, or damaged. The user is responsible to analyze each application prior to specifying any product from this catalog. Due to the wide variety of operating conditions and applications, the user, through personal analysis and testing, is solely responsible for final product selection and meeting all performance, safety, and warning requirements. Careful selection, proper assembly and use of hose fittings and accessories is essential for the safe and warranted operation of the hose assembly.

FEATURES:

R160/R165 hose fittings can also be attached using numerous standard hose crimping machines. For information on this alternate method of attachment, please consult us.

JIC - FEMALE SWIVEL (37° SEAT)

STAINLESS STEEL PART NUMBER	SIZE IN.	THREAD	NOMINAL ID IN.
Y40004-172	1/4	7/16 – 20	.146
Y40006-172	3/8	9/16 – 18	.271
Y40008-172	1/2	3/4 – 16	.365
Y40010-172	5/8	7/8 – 14	.455
Y40012-172	3/4	1/16 – 12	.568
Y40016-172	1	1-5/16 – 12	.778
Y40020-172	1-1/4	1-5/8 – 12	.964

1-7/8 - 12

R160/R165 COMPRESSED TUBE END

Y40024-172



R160/R165 FEMALE 0-RING FACE SEAL SAE 1453

1-1/2

Y55904-172 1/4 9/16-18 .156 Y55906-172 3/8 11/16-16 .250 Y55908-172 1/2 13/16-16 .376		STAINLESS STEEL PART NUMBER	NOMINAL Hose Size	THREAD	NOMINAL ID IN.
A Land Control of the		Y55904-172	1/4	9/16 – 18	.156
Y55908-172 1/2 13/16 – 16 .376	/4	Y55906-172	3/8	11/16 – 16	.250
		Y55908-172	1/2	13/16 – 16	.376
					MADI
ARNING: These products can be used to convey hazardous fluids, steam, and other dangerous materials which can cause personal injury or property damage if released through misuse, misapplication, or damaged. The user is respons chapplication prior to specifying any product from this catalog. Due to the wide variety of operating conditions and applications, the user, through personal analysis and testing, is solely responsible for final product selection and meeting all			A CONTRACT OF THE PARTY OF THE		

TITEFLEX.COM

HIGH PERFORMANCE

R147 H0SE

R147 HOSE FITTINGS

TITEFLEX.COM



R147 H0SE

APPLICATIONS:

- · Compressed natural gas
 - FuelTransfer
- Industrial gases
- Molten plastic
- Sealants and similar products

TEMPERATURE RANGE:[†]

- -100°F to 400°F (-73°C to 204°C) for continuous service
- Titeflex PTFE hose maintains its flexibilty below -100°F (-73°C) at a 5-inch bend radius.

Consult factory for temperature adjusted pressure rating

HOSE CONSTRUCTION:

- The R147 can be made and tested to your exact specification by Titeflex.
- R147 hose delivers 6,000 PSI performance at half the minimum bend radius
- 40% weight reduction when compared to similar industry products.
- Titeflex R147 has a conductive PTFE innercore which bleeds off static electricity, preventing electro static discharge (ESD)
- Utilizes high pressure stainless steel reinforcement for reliable performance.

Titeflex R147 hose is ideally suited as a versatile lighter weight high performance hose capable of long service life at temperature/pressure extremes. Titeflex R147 PTFE hose is the ultimate transfer hose for a wide range of high pressure applications.

APPLICATION ADVANTAGES:

- No Phthalate. Titeflex only uses 100% PTFE, and conductive PTFE in the liner that remains flexible and does not leach.
- Lighter construction
- Maintains flexibility through full temp range
- Available with a variety of chafe guards
- R147 hose's innercore is thermally treated to enhance hose performance in extreme applications.

HOSE SIZE	NOMINAL Size	ID INCHES AVERAGE	OD INCHES AVERAGE	MAWP [†] PSI	BURST PSI	LENGTH FEET	MIN BEND RAD	PFTE WALL THICKNESS	WEIGHT
		in	in	psi	psi	ft	in	in	lb/ft
4	.25	.238	.45	6,000	24,000	25	1.50	.041	.14
6	.375	.298	.541	5,000	20,000	25	2.50	.0405	.24
8	.5	.415	.687	5,000	20,000	25	2.87	.0455	.30
12	.75	.625	1.039	6,000	24,000	25	3.87	.051	.55
16	1	.867	1.369	5,500	24,000	25	5.00	.051	.75

[†] Operating pressures shown are for non-impulse service. Consult factory for temperature-adjusted ratings and impulse cycle applications.

These products can be used to convey hazardous fluids, steam, and other dangerous materials which can cause personal injury or property damage if released through misuse, misapplication, or damaged. The user is responsible to analyze each application prior to specifying any product from this catalog. Due to the wide variety of operating conditions and applications, the user, through personal analysis and testing, is solely responsible for final product selection and meeting all performance, safety, and warning requirements. Careful selection, proper assembly and use of hose fittings and accessories is essential for the safe and warranted operation of the hose assembly.

FEATURES:

R147 hose utilizes Titeflex permanent fitting attachment methods.

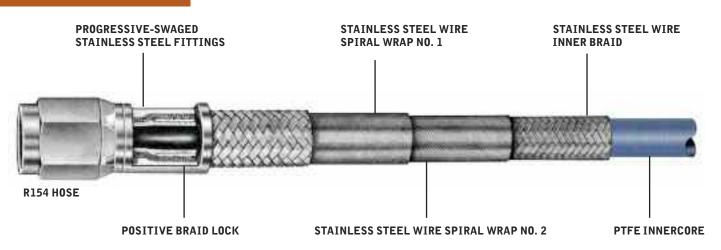
R147 MALE PIPE PER ANSI ASME B1.20.1



STAINLESS STEEL	NOMINAL	THREAD	NOMINAL ID IN.
PART NUMBER	HOSE SIZE		
Y53304-147	1/4	1/4 – 3/8	.156
Y53306-147	3/8	3/8 – 18	.277
Y53308-147	1/2	1/2 – 14	.376
Y53312-147	3/4	3/4 – 14	.580
Y53316-147	1	1 – 11 1/2	.796



HIGH PERFORMANCE



APPLICATIONS:

- Ground support
- Molten plastics
- Steel mill lance lines
- · Reaction injection molding
- · Dairy and food applications

TEMPERATURE RANGE:

• -65°F to 400°F (-54°C to 204°C) Consult factory for temperature-adjusted pressure ratings

R154 HOSE CONSTRUCTION:

- Designed to meet the requirements of SAE AS614
- Smooth innercore of extruded PTFE with a precisely controlled amount of carbon black added to the inner 15% of the core wall. This will allow a continuous conductive path to the metal end fittings.
- •Wire reinforcement is type 304 stainless steel.
- 1/2" size has four layers of spiral wrap between two layers of braid.

The ideal choice for high-performance impulse service.

APPLICATION ADVANTAGES:

- No Phthalate. Titeflex only uses 100% PTFE, and conductive PTFE in the liner that remains flexible and does not leach.
- The preferred choice for high impulse hydraulic systems
- Capable of long service life at temperature/pressure extremes

R154 HIGH PERFORMANCE PTFE HOSE

HOSE PART Number	NOMINAL NOMINALID NOMINALOD Size		MAX OPERATING ROOM TEMP BURST PRESSURE† ROOM TEMP		MAXIMUM CONTINUOUS LENGTH	MINIMUM BEND Radius	HOSE WEIGHT		
	in	mm	in	in	psi	psi	ft	in	lb/ft
R154-4	1/4	6	.229	.495	6,000	24,000	50	3.00	.24
R154-6	3/8	10	.300	.617	6,000	24,000	30	5.00	.40
R154-8	1/2	13	.395	.738	6,000	24,000	30	5.75	.49
IR154-6*	3/8	10	.300	.617	6,000	24,000	50	5.00	.40
IR154-8*	1/2	13	.395	.738	6,000	24,000	50	5.75	.49

[†] Consult factory for temperature-adjusted ratings.

^{*}Designed to meet the capabilites of R154, but available in longer lengths.



These products can be used to convey hazardous fluids, steam, and other dangerous materials which can cause personal injury or property damage if released through misuse, misapplication, or damaged. The user is responsible to analyze each application prior to specifying any product from this catalog. Due to the wide variety of operating conditions and applications, the user, through personal analysis and testing, is solely responsible for final product selection and meeting all performance, safety, and warning requirements. Careful selection, proper assembly and use of hose fittings and accessories is essential for the safe and warranted operation of the hose assembly.

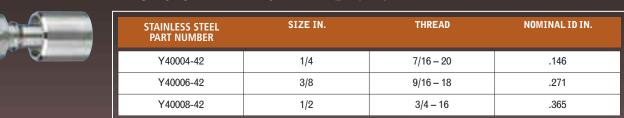
FEATURES:

R154 hose fittings also utilize the exclusive Titeflex progressive swaging method of attachment, with positive braid lock.

MATERIALS:

All JIC wetted surfaces are type 300 stainless steel.

R154 JIC-FEMALE SWIVEL (37° SEAT)





WARNING: These products can be used to convey hazardous fluids, steam, and other dangerous materials which can cause personal injury or property damage if released through misuse, misapplication, or damaged. The user is responsible to analyze each application prior to specifying any product from this catalog. Due to the wide variety of operating conditions and applications, the user, through personal analysis and testing, is solely responsible for final product selection and meeting all performance, safety, and warning requirements. Careful selection, proper assembly and use of hose fittings and accessories is essential for the safe and warranted operation of the hose assembly.

12 TITEFLEX.COM REV. 04-2021 REV. 04-2021

CONVOLUTED



R272/R276 H0SE

APPLICATIONS:

- Chemical processing
- Pulp and paper
- Foam packaging
- •Turbine engine componentry
- Air compressor discharge
- Tire press

TEMPERATURE RANGE:

• -40° F to 400° F (-40° to 204° C)

Consult factory for dynamic flexing applications at temperature limits and temperature adjusted pressure rating

R272 HOSE CONSTRUCTION:

A white non-conductive PTFE liner, externally reinforced with PTFE impregnated fiberglass and a single steel wire braid.

R276 HOSE CONSTRUCTION:

The PTFE innercore has a precisely controlled amount of carbon black added to the PTFE innercore. This conductive PTFE core material provides a continuous conductive path to the metal end fittings to bleed off static electricity.

Unmatched engineering and technical experience in the application of convoluted PTFE hose products has allowed users to consistently rely on Titeflex for dependable performance and value every time.

APPLICATION ADVANTAGES:

- No Phthalate. Titeflex only uses 100% PTFE, and conductive PTFE in the liner that remains flexible and does not leach.
- Titeflex R272/R276 hose is extremely flexible and lightweight offering an improved alternative to maximize operator handling and safety in comparison to other types of industrial hose.
- Combined with PTFE's unmatched chemical compatibility, corrosion resistance, temperature range and "non-stick" attributes, it offers a superior value.
- In addition, R276 offers a black conductive innercore for high flow rate transfer applications where elimination of static charges is required to ensure performance.

R272/R276 HOSE SPECIFICATIONS

HOSE PART NUMBER	NOMI Siz		NOMINAL ID	NOMINAL OD	OPERATING PRESSURE	BURST PRESSURE ROOM TEMP	MAXIMUM CONTINUOUS LENGTH	MINIMUM BEND RADIUS @ ROOM TEMP	HOSE WEIGHT
	in	mm	in	in	psi	psi	ft	in	lb/ft
R272/R276-8	1/2	13	.512	.785	1,000	4,000	50	1.00	.22
R272/R276-12	3/4	19	.750	1.060	1,000	4,000	50	2.00	.29
R272/R276-16	1	25	.998	1.280	1,000	4,000	50	3.00	.41
R272/R276-20	1-1/4	32	1.239	1.525	1,000	3,600	50	6.25	.50
R272/R276-24	1-1/2	38	1.500	1.802	750	3,000	50	7.50	.62
R272/R276-32	2	51	1.982	2.305	500	2,000	50	10.00	.97



APPLICATIONS:

- Chemical processing
- Pulp and paper
- Vacuum transfer applications
- Compressor intake

TEMPERATURE RANGE:

• -40°F to 400°F (-40°C to 204°C) Consult factory for flexing and vacuum applications at temperature limits

R285 HOSE CONSTRUCTION:

Heavy-wall innercore of convoluted PTFE, externally reinforced with PTFE-impregnated fiberglass, a patented spring wire spiral to prevent collapse, and type 304 stainless steel wire braid.

R287 HOSE CONSTRUCTION:

Conductive hose has a precisely controlled amount of carbon black added to the PTFE innercore. This provides a continuous path to the metal end fittings, to bleed off static electricity, ensuring performance.

Extra heavy duty construction with additional wire support provides the ultimate in flexibility for use in full vacuum conditions.

APPLICATION ADVANTAGES:

- Incorporates a heavy wall PTFE (nonconductive/conductive) innercore reinforced with an external stainless steel wire wrapped in the root of the convolution under the stainless steel braid.
- This additional wire reinforcement provides unmatched flexibility with the hoop strength necessary for use in full vacuum applications up to 28" Hg.

STANDARDS:

• PTFE meets FDA 21 CFR 177.1550

R285/R287 FULL VACUUM RATED HOSE

HOSE PART NUMBER	NOMI SIZ		NOMINALID	NOMINAL OD	OPERATING PRESSURE	BURST PRESSURE ROOM TEMP	MAXIMUM CONTINUOUS LENGTH	MINIMUM BEND Radius @ Room temp	HOSE WEIGHT
	in	mm	in	in	psi	psi	ft	in	lb/ft
R285/R287-24	1-1/2	38	1.52	1.900	750	3,000	40	7.50	.882
R285/R287-32	2	51	2.02	2.445	500	1,900	40	10.00	1.194

WARNING: These products can be used to convey hazardous fluids, steam, and other dangerous materials which can cause personal injury or property damage if released through misuse, misapplication, or damaged. The user is responsible to anal each application prior to specifying any product from this catalog. Due to the wide variety of operating conditions and applications, the user, through personal analysis and testing, is solely responsible for final product selection and meeting all performance that the product of the product applications are producted and product and the product selection proper assembly and uses of hose fittings and accessories is essential for the safe and warranted operation of the bose assembly.

These products can be used to convey hazardous fluids, steam, and other dangerous materials which can cause personal injury or property damage if released through misuse, misapplication, or damaged. The user is responsible to analyze each application prior to specifying any product from this catalog. Due to the wide variety of operating conditions and applications, the user, through personal analysis and testing, is solely responsible for final product selection and meeting all performance, safety, and warning requirements. Careful selection, proper assembly and use of hose fittings and accessories is essential for the safe and warranted operation of the hose assembly.

14 TITEFLEX.COM REV. 04-2021 REV. 04-2021

CONVOLUTED

Our selection of fittings enhances the value, the areas of application and convenience of Titeflex convoluted hose. With these fittings, most installation needs are easily met. Please consult us for any designs or applications not pictured here.

Convoluted hose fittings feature the exclusive Titeflex progressive swaging method of attachment. When attached correctly, the innercore and insert form a permanent assembly. The positive braid lock assures that strain is absorbed by the braid, not the hose innercore, ensuring hose integrity.

CRIMP ATTACHMENT:

Hose may be crimped using numerous standard hose crimping machines. For information on this alternate method of attachment and appropriate applications, please consult us.

MATERIALS:

Male pipe and female inserts are available in carbon steel and type 316 stainless steel. Collars for the preceding fittings are either carbon steel or type 304 stainless steel. Note: Carbon steel collars may be specified with stainless steel inserts, where only wetted surfaces require corrosion resistance.

AVAILABILITY:

Convoluted hose assemblies can be fabricated by Titeflex or authorized Titeflex distributors. To assure factory-made reliability for distributor assemblies, our distributors are equipped with Titeflex-designed and approved field swaging tools.

MALE PIPE

0	
 nig I	
4.5	

STAINLESS STEEL PART NUMBER	CARBON STEEL PART NUMBER	SIZE IN.	THREAD	NOMINAL ID IN.
Y53308-100	Y53308-101	1/2	1/2 – 14	.378
Y53312-100	Y53312-101	3/4	3/4 – 14	.630
Y53316-100	Y53316-101	1	1 – 11-1/2	.849
Y53320-100	Y53320-101	1-1/4	1-1/4 - 11-1/2	1.069
Y53324-100	Y53324-101	1-1/2	1-1/2 - 11-1/2	1.306
Y53332-100	Y53332-101	2	2 – 11-1/2	1.756

JIC - FEMALE SWIVEL (37° SEAT)



STAINLESS STEEL PART NUMBER	CARBON STEEL PART NUMBER	SIZE IN.	THREAD	NOMINAL ID IN.
Y53508-100	Y53508-101	1/2	3/4 – 16	.378
Y53512-100	Y53512-101	3/4	1-1/16 – 12	.630
Y53516-100	Y53516-101	1	1-5/16 – 12	.849
Y53520-100	Y53520-101	1-1/4	1-5/8 – 12	1.070
Y53524-100	Y53524-101	1-1/2	1-7/8 – 12	1.305
Y53532-100	Y53532-101	2	2-1/2 - 12	1.755

SANITARY FITTING



STAINLESS STEEL PART NUMBER	SIZE IN.	FACE DIAMETER	NOMINAL ID IN.
Y51124-3	1-1/2	1.984	1.310
Y51132-3	2	2.516	1.756

AWARNING

These products can be used to convey hazardous fluids, steam, and other dangerous materials which can cause personal injury or property damage if released through misuse, misapplication, or damaged. The user is responsible to analyze each application prior to specifying any product from this catalog. Due to the wide variety of operating conditions and applications, the user, through personal analysis and testing, is solely responsible for final product selection and meeting all performance, safety, and warning requirements. Careful selection, proper assembly and use of hose fittings and accessories is essential for the safe and warranted operation of the hose assembly.

Titeflex's ECTFE encapsulated flange retaining inserts are now available in 1", 1-1/2" and 2"sizes. These fittings are manufactured using a base insert of nickel plated carbon steel. The ECTFE compound is injection molded around this base insert at high pressure. This high pressure injection molding results in a tough zero porosity plastic encapsulation which is highly corrosion resistant. The wall thickness on all wetted surfaces of the flange retaining insert is a minimum of .060".

Dependent on media, temperature capability of the encapsulated stub end is 250°F. Consult factory for detailed information on fluid capability and temperature rating.





MATERIALS:

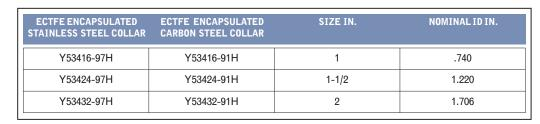
Flange retaining inserts are available in type 316 stainless steel, or encapsulated ECTFE with a base material of nickel plated carbon steel.

Collars for all styles are available in either type 304 stainless steel or plated carbon steel.



FLANGE RETAINING INSERT ECTFE ENCAPSULATED





FLANGE RETAINING INSERTS: STAINLESS STEEL



STAINLESS STEEL PART NUMBER	SIZE IN.	NOMINAL ID IN.
Y53412-100	3/4	.630
Y53416-100	1	.850
Y53424-100	1-1/2	1.305
Y53432-100	2	1.756

WARNING: These products can be used to convey hazardous fluids, steam, and other dangerous materials which can cause personal injury or property damage if released through misuse, misapplication, or damaged. The user is responsible to analyze each application prior to specifying any product from this catalog. Due to the wide variety of operating conditions and applications, the user, through personal analysis and testing, is solely responsible for final product selection and meeting all performance, safety, and warming requirements. Careful selection, proper assembly and use of hose fittings and accessories is essential for the safe and warranted operation of the hose assembly.

MONEL MALE NPT EACH END SPECIFICATIONS

S818XX PTFE CHLORINE/BROMINE HOSE





APPLICATIONS:

- Size 1" chlorine hose for rail car loading and unloading
- Titeflex 1/2" chlorine hose for replacing copper whips at chlorine repackaging plants filling 1 ton containers and 100/150 lb. cylinders

TEMPERATURE RANGE:

• -40°F to 120°F (-40°C to 49°C)

HOSE CONSTRUCTION:

- Convoluted PTFE core with a double layer of PVDF braid
- 1" hoses are covered with a CPE jacket for abrasion protection
- Optional heavy duty high density polyethylene spiral wrap available
- Schedule 80 monel male pipe fittings
- · Monel schedule MSS type A stub ends available for 1" size
- 1/2" size males have a press-fit liner/insert to prevent erosion
- S818XX hose's innercore is thermally treated to enhance hose performance in extreme applications.

Chlorine transfer is recognized as one of the most challenging and potentially hazardous hose applications. Aware of the clear need for safety, reliability and performance, Titeflex has engineered a unique product to meet the demands of this critical application. Titeflex S818XX chlorine hoses are internationally accepted and recognized for providing many years of unparalleled safety and performance.

APPLICATION ADVANTAGES:


- No Phthalate. Titeflex only uses 100% PTFE in the liner that remains flexible and does not leach.
- Engineered specifically to meet the critical application conditions of chlorine transfer
- Used worldwide by major chemical producers
- · Meets or exceeds the Chlorine Institute guidelines, Pamphlet 6 Appendix A
- S818XX assemblies are more flexible and resilient than metal hose. The PTFE innercore is virtually stress-free in continuous flexing installations. The convolutions of Titeflex chlorine hose are shallow and helical, rather than annular as in metal hose, to facilitate draining and cleaning and reduce transfer time cycles.
- Titeflex chlorine transfer hose is currently available in 1/2" and 1" ID's. It offers full flow characteristics for faster loading and unloading and are supplied directly from the Titeflex plant in lengths from one to 30 feet.
- For quality assurance and traceability, each factory-made and tested assembly is serialized and recorded at Titeflex, along with the installation location and date. The assembly is also clearly tagged with its pressure and temperature ratings.

ALTERNATE END FITTING STYLE

NOMINALID ASSEMBLY PART NUMBER NOMINAL OD BURST PRESSURE ROOM TEMP FITTING THREAD NPT ft lb/ft mm in in psi psi in .500 2.500 S81808-L 1/2 13 .900 500 30 2.00 .22 1/2 - 1425 1.000 1.875 375 1,875 30 6.00 1.00 S81816-L 1 – 11-1/2 1

ASSEMBLY PART NUMBER	HOSE SIZE, IN.	END FITTING		
111451-L	1	MALE NPT & FLANGE*		
111437-L	1	FLANGE X FLANGE		

^{*} Flange retainer is Monel Schedule 80, MSS type A above piece construction with no welds. Flange is 300 lb. ASME forged steel



These products can be used to convey hazardous fluids, steam, and other dangerous materials which can cause personal injury or property damage if released through misuse, misapplication, or damaged. The user is responsible to analyze each application prior to specifying any product from this catalog. Due to the wide variety of operating conditions and applications, the user, through personal analysis and testing, is solely responsible for final product selection and meeting all performance, safety, and warning equirements. Careful selection, proper assembly and use of hose fittings and accessories is essential for the safe and warranted operation of the hose assembly

FITTING MATERIAL

MATERIAL COMPATIBILITY KEY:

1. Excellent 2. Acceptable with Limited Service Life 3. Not Recommended 0. No Information, Test Before Using. Consult factory for other than room temperature applications.

EFFUSION COMPATIBILITY KEY:

A. Will effuse and can displace breathable air in a confined space. **B.** Potential to effuse and, with atmosphere, form chemicals that can corrode braid and fitting material. Especially significant when "vapor phase" exists, I.E., when they reach their boiling point of approximately 125° F at atmospheric pressure. Hose assemblies should be used in well-vented areas only. **C.** Potential for effusion and can cause corrosion of the hose braid reinforcement and fitting material. These chemicals are all gases at atmospheric pressure and at temperatures of 56° F or lower. **N/C.** No change.

ELECTROSTATIC DISCHARGE:

In many industrial plants, there is an awareness that electrostatic discharge can be a hazard. This discharge is the result of two unlike materials coming into contact. This contact allows electrons from one material to move across its boundary and associate with the other. For example, electrons from steam can align with the wall of a PTFE hose. If both materials are good conductors of electricity, the positive and negative electrons flow back and forth between the chemical and hose wall, keeping them in balance. However, if one or both of them are insulators, the balance will be disrupted. As a result, chemicals such as gasoline or steam flowing through a white PTFE hose will deposit electrons on the wall of the innercore, building up static charge. When the charge exceeds the dielectric strength of the hose wall, dielectric breakdown occurs.

	FITTING MATERIAL						
CHEMICAL	PTFE	CS	304SS	316SS	BRASS	EFFUSION	
Acetaldehyde	1	1	1	1	1	В	
Acetic Acid Glacial	1	0	2	1	3		
Acetic Acid 30%	1	0	2	1	3		
Acetic Anhydride	1	3	2	2	3		
Acetone	1	1	1	1	1		
Acetylene	1	0	2	2	2	С	
Acrylonitrile	1	0	2	2	2		
Alum Ammonium or Potassium	1	3	3	2	2		
Aluminum Acetate	1	0	1	1	3		
Aluminum Bromide	1	3	2	2	3		
Aluminum Chloride	1	3	2	2	3		
Aluminum Flouride	1	3	2	2	3		
Aluminum Hydroxide	1	0	1	1	1		
Aluminum Nitrate	1	3	1	1	0		
Aluminum Salts	1	0	2	2	0		
Aluminum Sulfate	1	3	3	2	3		
Ammonia, Anhydrous	1	1	1	1	0		
Ammonia, Aqueous	1	0	1	1	3		
Ammonium Carbonate	0	1	1	1	0		
Ammonium Chloride	1	0	2	2	3		
Ammonium Hydroxide	1	2	1	1	3		
Ammonium Metaphosphate	1	1	1	1	0		
Ammonium Nitrate	1	1	1	1	3		
Ammonium Nitrite	0	0	1	1	3		
Ammonium Persulfate	3	0	1	1	0		

CHEMICAL	PTFE	cs	304SS	316SS	BRASS	EFFUSION
Ammonium Phosphate	1	3	2	1	0	
Ammonium Sulphate	1	3	1	1	3	
AmmoniumThiocynate	1	3	3	1	0	
Amyl Acetate	1	3	1	1	2	
Amyl Alcohol	1	2	1	1	1	
Amyl Chloride	1	1	1	1	1	
Amyl Chloronaphthalene	1	0	1	1	0	
Amyl Naphthalene	1	0	1	1	0	
Aniline	1	2	1	1	3	
Aniline Dyes	1	3	1	1	3	
Aniline Hydrachloride	1	3	3	3	3	
Animal Fats	1	1	1	1	0	
Aqua Regia	1	3	2	2	3	
Arsenic Acid	1	3	3	1	2	
Askarel	0	1	1	1	1	
Asphalt	1	1	1	1	1	
Barium Carbonate	1	2	1	1	1	
Barium Chloride	1	2	1	1	2	
Barium Hydroxide	1	3	1	1	3	
Barium Sulfate	1	1	1	1	2	
Barium Sulfide	1	3	1	1	3	
Beer	1	2	1	1	1	
Beet Sugar Liquors	1	1	1	1	0	
Benzene	1	1	1	1	1	
Benzenesulfonic Acid	0	3	2	2	2	

Fitting material ratings are based on a fluid temperature of 70° F. Higher temperatures may accelerate adverse effects. Consult Titeflex engineering

AWARNING

These products can be used to convey hazardous fluids, steam, and other dangerous materials which can cause personal injury or property damage if released through misuse, misapplication, or damaged. The user is responsible to analyze each application prior to specifying any product from this catalog. Due to the wide variety of operating conditions and applications, the user, through personal analysis and testing, is solely responsible for final product selection and meeting all performance, safety, and warning requirements. Careful selection, proper assembly and use of hose fittings and accessories is essential for the safe and warranted operation of the hose assembly.

FITTING MATERIAL

CHEMICAL	PTFE	cs	304SS	316SS	BRASS	EFFUSION
Benzaldehyde	1	2	1	1	1	
Benzine	1	1	1	1	1	В
Benzyl Alcohol	1	2	1	1	1	
Benzyl Benzoate	1	1	1	1	0	
Benzyl Chloride	1	1	0	0	0	
Bismuth Carbonate	1	1	1	1	0	
Black Sulphate Liquor	1	2	2	1	3	
Blast Furnace Gas	1	1	1	1	1	С
Borax	1	2	1	1	1	
Bordeaux Mixture	1	0	1	1	0	
Baric Acid	1	3	1	1	2	
Bunker Oil	1	1	1	1	1	
Butadine	1	1	1	1	1	
Butane	1	1	1	1	1	С
Butter Oil	1	1	1	1	1	
Butyric Acid	1	3	1	1	2	
Butyl Acetate	1	2	1	1	2	
Butyl Alcohol	1	1	1	1	1	
Butyl Amine	0	1	1	1	1	
Butyl Carbitol	1	1	1	1	1	
Butyl Stearate	1	1	1	1	1	
Butyl Mercaptan	1	0	1	1	0	
Butraldehyde	1	0	0	0	1	
Calcium Acetate	1	1	1	1	1	
Calcium Bisulfate	1	0	2	1	3	
Calcium Bisulfite	1	3	1	1	3	
Calcium Carbonate	1	2	1	1	3	
Calcium Chlorate	1	2	2	1	2	
Calcium Chloride	1	3	2	1	2	
Calcium Hydroxide	1	3	1	1	3	
Calcium Hypochlorite	1	3	2	2	3	
Calcium Nitrate	1	2	1	1	1	
Calcium Silicate	1	1	1	1	1	В
Calcium Sulfate	1	1	1	1	1	
Calcium Sulfide	1	1	1	1	0	
Cane Sugar Liquors	1	1	1	1	2	
Carbolic Acid	1	3	1	1	3	
Carbon Dioxide	1	1	1	1	1	Α
Carbon Disulfide	0	2	1	1	2	
Carbonic Acid	1	3	1	1	3	
Carbon Monoxide	1	1	1	1	1	С
Carbon Tetrachloride Carbon Tetrachloride	1	2	1	1	2	
Castor Oil	1	1	1	1	1	
Caustic Soda	1	2	1	1	3	
Cellosolve, Acetate	1	0	2	2	1	

FITTING MATERIAL								
CHEMICAL	PTFE	CS	304SS	316SS	BRASS	EFFUSION		
Cellosolve, Butyl	1	1	1	1	1			
Cellulube	1	1	1	1	1			
Chlorine, Gaseous, Dry*	*	2	3	3	2	С		
Chlorine, Gaseous, Wet*	*	3	3	3	3	В		
Chlorine Trifluoride	0	3	0	0	0	С		
Chloroacetic Acid	1	3	3	3	3			
Chlorobenzene	1	1	1	1	1			
Chlorobromomethane	1	1	1	1	1			
Chloroform	1	1	1	1	1			
O-Chloronaphthalene	1	1	1	1	1			
Chlorotoluene	1	1	1	1	1			
Chromic Acid	1	3	3	2	3			
Citric Acid	1	3	3	1	3			
Cod Liver Oil	1	1	1	1	1			
Coke Oven Gas	1	1	1	1	0			
Compressed Natural Gas (CNG) [†]	0	1	1	1	2	Α [†]		
Copper Chloride	1	3	3	1	3			
Copper Cyanide	1	0	1	1	3			
Copper Sulfate	1	3	1	1	3			
Corn Oil	1	1	1	1	1			
Corn Syrup	1	1	1	1	0			
Cottonseed Oil	1	1	1	1	1			
Creosote	1	2	1	1	3			
Cresol	1	2	1	1	0			
Crude Wax	1	1	1	1	1			
Cutting Oil	1	1	1	1	1			
Cyclohexane	1	1	1	1	1			
Cyclohexanome	1	0	1	1	0			
Cymene	1	0	0	0	1			
Decaline	1	0	0	0	1			
Denatured Alcohol	1	1	1	1	1			
Diacetone	1	1	1	1	1			
Diacetone Alcohol	1	1	1	1	1			
Dibenzyl Ether	1	1	1	1	1			
	1	1	1	1	1			
Dibutyl Ether Dibutyl Phthalate	1	1	1	1	1			
Dibutyl Sebacote	1	1	1	1	1			
Dichlorobenzene	1	0	1	1	1			
Diesel Oil	1	1	1	1	1			
Diethylamine	1	3	0	2	3	-		
Diethyl Ether	1	1	1	1	1	В		
Diethylene Glycol	1	1	1	1	1			
Diethyl Phthalate	1	0	1	1	1			
Diethyl Sebacate	1	0	1	1	1			
Di-Isobutylene	0	0	1	1	1			

Fitting material ratings are based on a fluid temperature of 70° F. Higher temperatures may accelerate adverse effects. ConsultTiteflex engineering.

WARNING: These products can be used to convey hazardous fluids, steam, and other dangerous materials which can cause personal injury or property damage if released through misuse, misapplication, or damaged. The user is responsible to analyze each application prior to specifying any product from this catalog. Due to the wide variety of operating conditions and applications, the user, through personal analysis and testing, is solely responsible for final product selection and meeting all performance, safety, and warning requirements. Careful selection, proper assembly and use of hose fittings and accessories is essential for the safe and warranted operation of the hose assembly.

[†] ConsultTiteflex engineering.

^{*} Refer to page 18 for chlorine/bromine hose. Do not use stainless steel braided PTFE hose.

FITTING MATERIAL

ш	т	ш	5	П	5	-7	۸

	FITTING MATERIAL								
CHEMICAL	PTFE	CS	304SS	316SS	BRASS	EFFUSION			
Di-Isopropyl Keytone	1	0	1	1	1				
Dimethylaniline	1	0	0	0	1				
Dimethylformamide	0	1	1	1	0				
Dimethyl Phthalate	1	0	0	0	1				
Dioctyl Phthalate	1	1	1	1	1				
Dioxane	1	1	1	1	1				
Dipentene	1	1	1	1	1				
Ethanolamine	1	1	1	1	1				
Ethyl Acetate	1	1	1	1	1				
Ethyl Acetoacetate	1	1	1	1	1				
Ethyl Atrylate	0	1	1	1	0				
Ethyl Alcohol	1	1	1	1	1				
Ethyl Benzene	1	1	1	1	1				
Ethyl Cellulose	1	1	1	1	1				
Ethyl Chloride	1	2	1	1	2				
Ethyl Ether	1	2	1	1	2				
Ethyl Mertaptan	1	2	0	0	2	В			
Ethyl Pentochlorobenzene	1	2	1	1	1				
Ethyl Silicate	1	1	1	1	1				
Ethylene Chloride	1	2	1	1	2				
Ethylene Chlorohydrin	1	0	0	0	0				
Ethylene Diamine	1	0	1	0	1				
Ethylene Glycol	1	2	1	1	1				
Fatty Acids	1	0	1	1	0				
Ferric Chloride	1	3	3	3	3				
Ferric Nitrate	1	3	1	1	0				
Ferric Sulfate	1	3	1	1	3				
Ferrous Chloride	1	3	1	2	2				
Ferrous Nitrate	1	3	1	1	3				
Ferrous Sulfate	1	3	1	1	2				
Fluoroboric Acid	1	0	1	1	0				
Formaldehyde	1	2	1	1	2				
Formic Acid	1	3	2	1	2				
Freon 12	2	3	1	1	0	A			
Freon 21	2	3	1	1	0	A			
Freon 22	2	3	1	1	0	A			
Freon 113	2	3	1	1	0	A			
Freon 114	2	3	1	1	0	A			
Fuel Oil	1	1	1	1	1				
Fumaric Acid	0	0	1	1	0				
Furon Furfuran	1	1	1	1	1				
Furfural	1	2	1	1	1				
Gallic Acid	1	3	1	1	0				
Gaint Acid		3			U				

Fitting material ratings are based on a fluid temperature of 70° F. Higher temperatures may accelerate adverse effects. ConsultTiteflex engineering.
** Caution: Explosive, consultTiteflex engineering.

OUEW.	D.T	FITTING MATERIAL CS 304SS 316SS BRASS EFFU					
CHEMICAL	PTFE	cs	304SS	316SS	BRASS	EFFUSIO	
Gasoline	1	1	1	1	1		
Glauber's Salt	0	1	1	1	0		
Glucose	1	1	1	1	1		
Glue	1	2	1	1	1		
Glycerin	1	2	1	1	1		
Glycols	1	1	1	1	1		
Green Sulfate Liquor	1	1	1	1	0		
nHexaldehyde	1	1	1	1	1		
Hexane	1	1	1	1	1		
Hexene	1	1	1	1	1		
Hexyl Alcohol	1	1	1	1	2		
Hydraulic Oil, Petroleum	1	1	1	1	1		
Hydrochloric Acid, 15%	1	3	3	3	3	В	
Hydrochloric Acid, 37%	1	3	3	3	3	В	
Hydrochromic Acid	1	3	3	3	3		
Hydroflouric Acid,	1	3	3	3	3		
Concentrated Hydrofluosilicic Acid	1	0	2	2	3		
Hydrogen, Gaseous	**	1	1	1	1	С	
Hydrogen Peroxide, 70%	1	2	3	1	3		
Hydrogen Sulfide, Gaseous	1	3	2	1	3	С	
Hydroquinone	0	1	1	1	0	C	
Isobutyl Alcohol	1	1	1	1	1		
Iso Octane	1	1	1	1	1		
Isopropyl Acetate	1	1	1	1	1		
Isopropyl Alcohol	1	1	1	1	1		
Isopropyl Ether	1	1	1	1	1		
JP3 Fuel	1	1	1	1	1		
JP4 Fuel	1	1	1	1	1		
JP5 Fuel	1	1	1	1	1		
JP6 Fuel	1	1	1	1	1		
JP8 Fuel	1	1	1	1	1		
Kerosene	1	1	1	1	1		
Ketones	1	1	1	1	1		
Lacquers	1	3	3	1	1		
Lacquer Solvents	1	3	3	1	1	В	
Lactic Acid	1	3	2	1	2		
Lard	1	1	1	1	3		
Lead Acetate	1	3	0	1	1		
Lead Nitrate	0	1	1	1	0		
Lime Bleath	0	3	2	1	0		
Linoleic Acid	1	3	2	2	3		
Linseed Oil	1	1	1	1	1		
Lubricating Oils, Petroleum	1	1	1	1	1		
Magnesium Chloride	1	3	3	3	2		
Magnesium Hydroxide	1	1	1	1	0		
Magnesium Sulfate	1	1	1	1	1		

ITTING	MATERIAL	

			FILLING	WAILKIA	-	
CHEMICAL	PTFE	CS	304SS	316SS	BRASS	EFFUSION
Molic Acid	1	2	2	1	0	
Mercuric Chloride	1	3	1	1	3	
Mercury	1	1	1	1	3	
Mesityl Oxide	1	1	1	1	1	
Methyl Acetate	1	2	1	1	1	
Methyl Atrylote	0	1	1	1	1	
Methyl Alcohol	1	1	1	1	2	
Methyl Bromide	1	0	2	2	0	В
Methyl Butyl Ketone	0	1	1	1	1	
Methyl Chloride	1	1	1	1	1	В
Methylene Chloride	1	1	1	1	3	
Methyl Ethyl Ketone (MEK)	1	1	1	1	1	
Methyl Formate	1	0	1	1	3	В
Methyl Isobutyl Ketone	1	1	1	1	1	
Methyl Methacrylate	1	1	1	1	0	
Methyl Salicylate	1	1	1	1	1	
Milk	1	3	1	1	3	
Mineral Oil	1	1	1	1	1	
Monochlorobenzene	1	1	1	1	1	
Monoethanolamine	0	1	1	1	1	
Naphtha	1	2	1	1	1	
Haphthalene	1	2	2	2	0	
Naphthenic Acid	1	0	2	1	0	
Natural Gas†	0	1	1	1	2	Α [†]
Nickel Acetate	1	1	1	1	1	
Nickel Chloride	1	3	2	2	3	
Nickel Sulfate	1	0	2	1	3	
Niter Coke	0	3	2	1	0	
Nitric Acid, All Concentrations	1	3	2	2	3	
Nitric Acid, Red Fuming	1	3	3	2	3	
Nitrobenzene	1	1	1	1	1	
Nitroethane	1	0	1	1	1	
Nitrogen, Gaseous	1	1	1	1	1	Α
Nitrogen Telroxide	0	0	0	2	0	
n-Octane	0	1	1	1	1	
Octyl Alcohol	1	3	1	1	2	
Oil, SAE	1	1	1	1	1	
Oleic Acid	1	3	3	1	2	
Olive Oil	1	1	1	1	1	
Oxalic Acid	1	3	1	1	3	
Oxygen, Gaseous****	1	1	1	1	1	Α
Ozone	1	1	1	1	1	
Paint	1	1	1	1	1	
Palmitic Acid	1	2	1	1	1	
Peanut Oil	1	1	1	1	1	

			IIIIII		•	1
CHEMICAL	PTFE	cs	304SS	316SS	BRASS	EFFUSION
Perchloric Acid	1	0	2	2	0	
Perchloroethylene	1	2	1	1	1	
Petroluem	1	1	1	1	1	
Phenol	1	3	1	1	3	
Phorone	1	1	1	1	1	
Piric Acid	1	3	1	1	3	
Pinene	1	1	1	1	1	
Pine Oil	1	2	1	1	0	
Plating Solution, Chrome	1	0	3	3	0	
Potassium Acetate	1	3	2	2	0	
Potassium Chloride	1	1	2	2	2	
Potassium Cyanide	1	2	1	1	3	
Potassium Dichromate	1	3	1	1	0	
Potassium Hydroxide, 30%	1	3	1	1	3	
Potassium Nitrate	1	3	1	1	2	
Potassium Sulfate	1	1	1	1	2	
Propane	1	1	1	1	1	А
Propyl Acetate	0	1	1	1	1	
Propyl Alcohol	1	1	1	1	1	
Pyridine, 50%	1	1	1	1	1	
Red Oil	1	2	2	1	2	
Salicylic Acid	0	3	1	1	0	
Salt Water	1	3	3	2	3	
Sewage	1	3	1	1	1	
Silicon Tetrafluoride (STF)	0	3	2***	2***	3	С
Silicone Greases	0	1	1	1	1	
Silicone Oils	0	1	1	1	1	
Silver Nitrate	1	3	1	1	3	
Skydrol 500 & 7000	1	1	1	1	0	
Soap Solutions	1	1	1	1	1	
Soda Ash	1	1	1	1	2	
Sodium Acetate	1	3	1	1	0	
Sodium Bicarbonate	1	3	1	1	2	
Sodium Bisulfite	1	3	1	1	3	
Sodium Borate	1	1	1	1	0	
Sodium Chloride	1	2	2	2	1	
Sodium Cyanide	1	2	1	1	3	
Sodium Hydroxide, 40%	1	2	1	1	3	
Sodium Hypochlorite	1	3	3	2	3	
Sodium Metaphosphate	1	3	1	1	3	
Sodium Nitrate	1	1	1	1	2	
Sodium Perborate	1	3	1	1	3	
Sodium Peroxide	1	3	1	1	3	
Sodium Phosphate	1	2	1	1	3	
SodiumThiosulfate	1	3	1	1	3	

Fitting material ratings are based on a fluid temperature of 70° F. Higher temperatures may accelerate adverse effects. ConsultTiteflex engineering.

† ConsultTiteflex engineering

*** Highly corrosive, consultTiteflex engineering

*** Special cleaning required. ConsultTiteflex engineering

These products can be used to convey hazardous fluids, steam, and other dangerous materials which can cause personal injury or property damage if released through misuse, misapplication, or damaged. The user is responsible to analyze each application prior to specifying any product from this catalog. Due to the wide variety of operating conditions and applications, the user, through personal analysis and testing, is solely responsible for final product selection and meeting all performance, safety, and warning requirements. Careful selection, proper assembly and use of hose fittings and accessories is essential for the safe and warranted operation of the hose assembly.

WARNING: These products can be used to convey hazardous fluids, steam, and other dangerous materials which can cause personal injury or property damage if released through misuse, misapplication, or damaged. The user is responsible to analyze each application prior to specifying any product from this catalog. Due to the wide variety of operating conditions and applications, the user, through personal analysis and testing, is solely responsible for final product selection and meeting all performance, safety, and warning requirements. Careful selection, proper assembly and use of hose fittings and accessories is essential for the safe and warranted operation of the hose assembly.

TITEFLEX.COM TITEFLEX.COM REV. 04-2021 REV. 04-2021

FLEXIBLE PTFE HOSE TITEFLEX®

CHEMICAL RESISTANCE DATA TEMPERATURE/OPERATING PRESSURE

FITTING MATERIAL FITTING MATERIAL

CHEMICAL	PTFE	cs	304SS	316SS	BRASS	EFFUSION
Soybean Oil	1	1	1	1	0	
Stannic Chloride	1	3	3	3	3	
Steam	1	3	1	1	1	Α
Stearic Acid	1	3	2	1	3	
Stoddard Solvent	1	1	1	1	1	
Styrene	1	2	0	2	2	
Sucrose Solution	1	1	1	1	1	
Sulfur, 200° F	1	3	1	1	3	
Sulfur Chloride	1	3	3	2	3	
Sulfur Dioxide	1	2	1	1	1	С
SulfurTrioxide	1	3	2	2	3	В
Sulfuric Acid, 10%	1	3	2	3	3	
Sulfuric Acid, 98%	1	2	3	2	3	
Sulfuric Acid, Fuming	1	3	3	2	3	
Sulfurous Acid, 10%	1	3	2	1	3	
Sulfurous Acid, 75%	1	3	3	2	3	
Tanic Acid, 10%	1	2	1	1	3	
Tar, Bituminous	1	1	1	1	2	
Tartaric Acid	1	3	1	1	3	
Terpineol	1	0	0	0	0	
Titanium Tetrachloride	0	3	2	2	3	
Toluene	1	1	1	1	1	
Toluene Diisocyanate	0	0	0	0	0	
Transformer Oil	1	1	1	1	1	

	TITTING MATERIAL						
CHEMICAL	PTFE	cs	304SS	316SS	BRASS	EFFUSION	
Transmission Fluid, Type A	1	1	1	1	1		
Tributoxyethyl Phosphate	1	0	1	1	0		
Tributyl Phosphate	1	1	0	0	0		
Trichloroethylene	1	2	1	1	1		
Tricresyl Phosphate	1	1	0	2	0		
Tung Oil	1	1	1	1	1		
Turpentine	1	1	1	1	2		
Urea Solution, 50%	1	1	1	1	0		
Varnish	0	3	1	1	2		
Vegetable Oils	1	1	1	1	1		
Versilube	1	1	1	1	1		
Vinegar	1	3	1	1	3		
Vinyl Chloride	1	2	1	1	3	С	
Water	1	2	1	1	1		
Whiskey, Wines	1	3	2	1	3		
Xylene	1	2	2	2	3		
Zinc Acetate	1	1	1	1	1		
Zinc Chloride	1	3	2	1	3		
Zinc Sulfate	1	3	2	1	3		
	•	•	•	•	•	•	

Fitting material ratings are based on a fluid temperature of 70° F. Higher temperatures may accelerate adverse effects. ConsultTiteflex engineering.

SIZE		TEMPERATURE/OPERATING PRESSURE: R115, R122, R105, R144								
	65 F° 18 C°	100 F° 38 C°	150 F° 66 C°	200 F° 93 C°	250 F° 121 C°	300 F° 149 C°	350 F° 177 C°	400 F° 204 C°	450 F° 232 C°	
-3, -4, -5	3000	2922	2810	2698	2586	2474	2362	2250	2138	
-6	2500	2435	2341	2248	2155	2062	1968	1875	1782	
-8	2000	1948	1873	1799	1724	1649	1575	1500	1425	
-10	1500	1461	1405	1349	1293	1237	1181	1125	1069	
-12	1200	1169	1124	1079	1034	990	945	900	855	
-16, -20Z	1000	974	937	899	862	825	787	750	713	

SIZE	TEMPERATURE/OPERATING PRESSURE: R160, R165									
	65 F° 18 C°	100 F° 38 C°	150 F° 66 C°	200 F° 93 C°	250 F° 121 C°	300 F° 149 C°	350 F° 177 C°	400 F° 204 C°	450 F° 232 C°	
-4, -6, -8, -10, -12, -16	5000	4869	4683	4496	4310	4123	3937	3750	3563	
-20	5000	4870	4683	4497	4310	4123	3937	3750	Not Recommended	
-24	4000	3896	3747	3597	3448	3229	3149	3000	Not Recommended	

SIZE	TEMPERATURE/OPERATING PRESSURE: R272, R276									
	65 F° 18 C°	100 F° 38 C°	150 F° 66 C°	200 F° 93 C°	250 F° 121 C°	300 F° 149 C°	350 F° 177 C°	400 F° 204 C°	450 F° 232 C°	
-8, -10, -12, -16, -20	1000	974	937	899	862	825	787	750	713	
-24	750	730	702	674	646	618	590	563	535	
-32	500	487	468	450	431	412	394	375	356	

▲WARNING

These products can be used to convey hazardous fluids, steam, and other dangerous materials which can cause personal injury or property damage if released through misuse, misapplication, or damaged. The user is responsible to analyze each application prior to specifying any product from this catalog. Due to the wide variety of operating conditions and applications, the user, through personal analysis and testing, is solely responsible for final product selection and meeting all performance, safety, and warning requirements. Careful selection, proper assembly and use of hose fittings and accessories is essential for the safe and warranted operation of the hose assembly.

CRIMP AND SWAGE DIMENSIONS

FLEXIBLE PTFE HOSE TITEFLEX®

H0SE	SIZE	QS SWAGE/CRIMP	PROOF TEST
R115/R122	-4	.350 +/003	4,500 PSI
R115/R122	-5	.404 +/003	4,500 PSI
R115/R122	-6	.478 +/003	3,750 PSI
R115/R122	-8	.568 +/003	3,000 PSI
R115/R122	-10	.673 +/003	2,250 PSI
R115/R122	-12	.800 +/003	1,800 PSI
R115/R122	-16	1.046 +/003	1,500 PSI

HOSE	SIZE	TK2 SWAGE/CRIMP	PROOF TEST
R115/R122	-4	.350 +/005	4,500 PSI
R115/R122	-5	.404 +/005	4,500 PSI
R115/R122	-6	.478 +/005	3,750 PSI
R115/R122	-8	.568 +/005	3,000 PSI
R115/R122	-10	.673 +/005	2,250 PSI
R115/R122	-12	.800 +/005	1,800 PSI
R115/R122	-16	1.057 +/005	1,500 PSI

HOSE	SIZE	CRIMP/SWAGE	PROOF TEST
R105/R144	-4	.375 +/005	4,500 PSI
R105/R144	-5	.432 +/005	4,500 PSI
R105/R144	-6	.492 +/005	3,750 PSI
R105/R144	-8	.585 +/005	3,000 PSI
R105/R144	-10	.724 +/005	2,250 PSI
R105/R144	-12	.818 +/005	1,800 PSI
R105/R144	-16	1.066 +/005	1,500 PSI
R105/R144	-20Z	1.452 +/005	1,500 PSI

HOSE	SIZE	SWAGE/CRIMP	PROOF TEST
R272/R276	-8	.781 +/010	1,500 PSI
R272/R276	-10	.884 +/005	1,500 PSI
R272/R276	-12	1.063 +/005	1,500 PSI
R272/R276	-16	1.295 +/005	1,500 PSI
R272/R276	-20	1.547 +/005	1,500 PSI
R272/R276	-24	1.810 +/005	1,125 PSI
R272/R276	-32	2.375 +/010	750 PSI

			AND THE PARTY OF	
	HOSE	SIZE	SWAGE	PROOF TEST
	R160/R165	-4	.465 +/005	10,000 PSI
	R160/R165	-6	.560 +/005	10,000 PSI
	R160/R165	-8	.698 +/005	10,000 PSI
	R160/R165	-10	.802 +/005	10,000 PSI
4	R160/R165	-12	1.056 +/005	10,000 PSI
e.	R160/R165	-16	1.340 +/005	10,000 PSI
80.	70			



WARNING: These products can be used to convey hazardous fluids, steam, and other dangerous materials which can cause personal injury or property damage if released through misuse, misapplication, or damaged. The user is responsible to analyze each application prior to specifying any product from this catalog. Due to the wide variety of operating conditions and applications, the user, through personal analysis and testing, is solely responsible for final product selection and meeting all performance, safety, and warning requirements. Careful selection, proper assembly and use of hose fittings and accessories is essential for the safe and warranted operation of the hose assembly.

ADVANTAGES OF PTFE:

- Chemically Inert PTFE creates a virtually universal hose which handles the broadest range of media and will not break down or deteriorate in service.
- Temperature Resistant From cryogenics to steam all in one hose.

TITEFLEX®

- Low Friction Low pressure drop because deposits do not accumulate on the innercore. Easy to clean permitting use of one hose for several services.
- Flexible Withstands continuous flexing and vibration while resisting failure from flex fatigue.
- Moisture Resistant Ideal for pneumatic systems requiring low dew point functionality.
- Non-Aging Unlimited shelf life because properties do not change with age or exposure to weather.

Titeflex hoses feature PTFE or equivalent resin which provides the following physical characteristics:

• Tensile strength	3,500 psi
• Elongation	250% min
• Dielectric strength	1,000 volts per mil
Softening point	500°F (260°C)

PTFE FLUOROCARBON AS A HOSE MATERIAL:

Polytetrafluoroethylene (PTFE) is an engineered fluoropolymer. Outstanding resistance to chemicals is one of its primary attributes.

A broad temperature range of -100° F to 500° F (-73° C to 260° C) (see individual series for recommended termperature ranges) make this hose material suitable for the majority of fluid and ambient temperature conditions found in industry. An extremely low coefficient of friction (0.05 to 0.20) provides a non-stick surface. Water absorption of PTFE is negligible, less than 0.01% by ASTM test. And, it is FDA-approved for food and pharmaceutical use.

TYPICAL TITEFLEX HOSE APPLICATIONS:

Titeflex hoses are used throughout industry for process, transfer and hydraulic and pneumatic uses. Applications typically require longer service life and excellent reliability and dependability; they include:

Autoclaves	Molten Plastics
Automotive	Packaging
Buses	Paints

Chemicals	Pharmaceuticals
Chlorine	Power Generation
CNG	Pulp & Paper

Compressed Gas Pumps

Dehydrators Reverse Osmosis

Engines R.I.M. Food Processing Steam

Ground Support/Test Steel/Aluminum

High Performance Racing Textiles
Hot Melt Tire Presses
Hot Presses Trucks
Machinery Turbines
Medical Waterblast

EXAMPLES:

- Steam hose. Convoluted hose assemblies (R276-20)
 handling steam and water alternately with a 12-15 minute
 thermal cycle on a hot press for lamination of
 thermoplastics materials.
- 2. Chlorine transfer hose. (S81816) Loading service conditions at about -70°F (-57°C) at psi's ranging from 70 to 135. These hoses replaced Monel metal hoses.
- Air, fuel & oil hoses in buses. Of the many applications on a bus the majority are PTFE hose assemblies (R115 hose assemblies). Temperatures to 250°F and pressures to 450 psi.
- 4. Turbo machinery. Lube, oil, fuel, air and coolant, transfer lines.
- 5. Chlorine "repackaging". Titeflex S81808 (1/2") chlorine hose has been recommended by the Chlorine Institute as a replacement for copper tubing in filling chlorine cylinders because of its safety and versatility.
- 6. Gasses. Medium, high and extra high pressure assemblies for transfer of compressed gasses.

Hose Type Fitting Style Numbers Hose ID Fitting Material Assembly Length Accessory 1st End 2nd End Nominal Size in 1st End 2nd End Whole Inches Additional Fractional Length in 1/8"

HOSE TYPE:

F R115	CZ R287	K R165
A R101	CTR267	D R122
J R154	CNR270	PA RP101
CC R272	CW R273	PE RP160
CK R276	CF R283	G R105
CVR285	E R160	H R144
		T R147

STYLE NUMBER:

00 JIC-Female Swivel	22 Female Swivel-45°
01 JIC-Female Swivel-45°	Elbow-Flareless
Elbow	23 Female Swivel-90°
02 JIC-Female Swivel-90°	Elbow-Flareless
Elbow	24 Tube Adapter
03 Male Pipe	25 Butt Weld End
04 Male Union	26 Paint Spray Female
05 Fixed Flange	27 Lap Joint Flange
06 Lap Joint Flange	(300# Carbon Steel)
(150# Carbon Steel)	28 Lap Joint Flange
07 SAE-Female Swivel-	(150# SS 304)
Straight	29 Lap Joint Flange
08 SAE-Female Swivel-45°	(300# SS 304)
Elbow	30 Lap Joint Flange
09 SAE-Female Swivel-90°	(150# SS 316)
Elbow	31 Lap Joint Flange
10 Female Pipe	(300# SS 316)
19 SAE Compression-Male	32 Sanitary
20 SAE Compression-Female	33 O-Ring Face Seal
21 Female Swivel-Straight- Flareless	34 Cam and Groove

ACCESSORY CODES:

P Chafe Sleeve-Heat	T ECTFE Coating on
Shrinkable Polyolefin	Flange-Retaining Insert
L CPE Sleeve	H ECTFE Encapsulating of
J Armor Sleeve	Flange-Retaining Insert
F Fire Sleeve	D Step-Down Fitting
G Spring Guard	S HDPE Spiral Wrap
	Z Overall Length

 $[\]ensuremath{\text{@}}$ Copyright 2014, Titeflex $\ensuremath{\text{@}}$. All rights reserved.

All materials and content, including but not limited to images, text, and forms contained in this catalog, are the intellectual property of Titeflex and may not be copied, reproduced, distributed, displayed, or transmitted electronically without Titeflex's express written permission.

Titeflex does not warrant, either expressly or implied, the accuracy, timeliness, or appropriateness of the content errors, omissions, or infringing material and disclaims any responsibility associated with relying on the information provided in this catalog.

Most accessories are designated by adding the appropriate suffix to the assembly number, as indicated. Where one of these letter codes is used, it implies that the accessory is to be applied to the entire hose length, if applicable. Certain accessories, however, are often used in short sections for strain relief or chafing protection. They include armor sleeves, heat-shrinkable chafe sleeves and spring guard.

For less than full length sections of such accessories, omit the letter code for that accessory from the assembly number and add written instructions. Indicate the accessory by specific part number, the length required, and the proper position(s) on the assembly.

Not all accessories can be used in all circumstances. Please be sure to carefully evaluate the product being transferred and its potential impact. This is the user's responsibility.

ACCESSORY PART NUMBERS:

Armor Sleeve - 106479-Size
Heat-Shrinkable Polyolefin Sleeve - 95033-Size
Spring Guard - Y171 (ID Size in 1/16")-1

OTHER CONSIDERATIONS

MARKINGS:

Ordinarily, Titeflex hose assemblies are not identified, except S818XX Chlorine/Bromine Transfer Hose which has markings.

We have full capability for marking assemblies with the hose number or fabrication date, your assembly number, working pressure or other pertinent information. Markings can be electroetched on fittings or on stainless steel tags which are permanently affixed.

PRESSURE TESTING:

Titeflex hose assemblies are proof-pressure-tested at 1-1/2 times the recommended operating pressure or to customer requirements. Test medium is water.

Many special testing procedures can be utilized, according to your needs, and test media can be varied on order. At the Titeflex plant, we can test with nitrogen and other gases to specific levels of pressure.

PACKAGING:

Titeflex hose assemblies are carefully wrapped and packed for shipment, with protection routinely provided for external threads of fittings and for hose lengths, to prevent kinking in transit.

CLEANING:

After fabrication, various cleaning procedures are available depending on customer requirements.

TITEFLEX WARRANTY

Titeflex warrants its products to be free from any defects of workmanship in material. Should any such defects be discovered within three (3) months from the date of purchase by the end user, the questionable part should be returned to the authorized Titeflex distributor. If, upon inspection, the part proves to be defective, the authorized Titeflex distributor will furnish a replacement, or, at its option, repair the part.

This warranty shall not apply to any part or parts of hose products if it has been installed, altered, repaired or misused, through negligence or otherwise, in any way that in the opinion of Titeflex affects the reliability of, or detracts from, the performance of the product. Nor does this warranty cover replacements or repairs necessitated by loss or damage resulting from any cause beyond the control of Titeflex, including but not limited to acts of God, acts of Government, floods and fires. In case of hose assemblies fabricated by persons other than Titeflex, this warranty shall be void if the assembly is not made in accordance with Titeflex specifications or contains components which were not manufactured by Titeflex.

The obligation of Titeflex and/or its authorized distributor under this warranty is limited to making a replacement part available or the repair of the defective part, and does not include the furnishings of any labor involved or connected therewith, such as that required to diagnose trouble or to remove or install any such product, nor does it include responsibility for any transportation expenses or any damages or losses incurred in transportation in connection therewith.

This warranty is in lieu of all other warranties, express or implied. Titeflex EXPRESSLY DISCLAIMS ALL OTHER WARRANTIES, EXPRESS OR IMPLIED, INCLUDING BUT NOT LIMITEDTOTHE IMPLIED WARRANTIES OF MERCHANTABILITY AND FITNESS FOR A PARTICULAR PURPOSE. In no event will Titeflex be responsible for damages or losses of any nature whatsoever, including direct, indirect, consequential or incidental damages, resulting from the use of or reliance upon information herein or the products to which the information refers. Titeflex neither assumes nor authorizes any distributor or any person to assume for Titeflex any liability in connection with the sale of its products.

DISCLAIMER

Disclaimer: Although the information provided herein is presented in good faith and believed to be correct, Titeflex makes no representations or warranties as to the completeness or accuracy of the information. The recommendations and suggestions regarding product application and use that are offered by Titeflex on its website, in our product brochures, or information provided by any employee or distributor of Titeflex are only a guide in the use of our products and are not a guarantee of their performance since Titeflex has no control over the use to which other parties may apply the product.

THE INFORMATION HEREIN AND THE PRODUCTS AVAILABLE ARE PROVIDED ON AN "AS IS" BASIS. NO REPRESENTATIONS OR WARRANTIES, EITHER EXPRESS OR IMPLIED, OF AVAILABLE MERCHANTABILITY, FITNESS FOR A PARTICULAR PURPOSE OR OF ANY OTHER NATURE ARE MADE HEREUNDER WITH RESPECTTO INFORMATION OR THE PRODUCTS TO WHICH INFORMATION REFERS.

Information is supplied upon the condition that the persons receiving same will make their own determination as to its suitability for their purposes prior to use. In no event will Titeflex be responsible for damages of any nature whatsoever resulting from the use of or reliance upon information herein or the products to which the information refers.

Any and all photographs contained herein and meant for illustrative purposes only and do not imply the appropriateness of use in any particular application.

TITEFLEX.COM

smiths

TITEFLEX

603 Hendee Street Springfield, MA 01139-0054 T 413-739-5631 T 1-800-765-2525 F 413-788-7593



